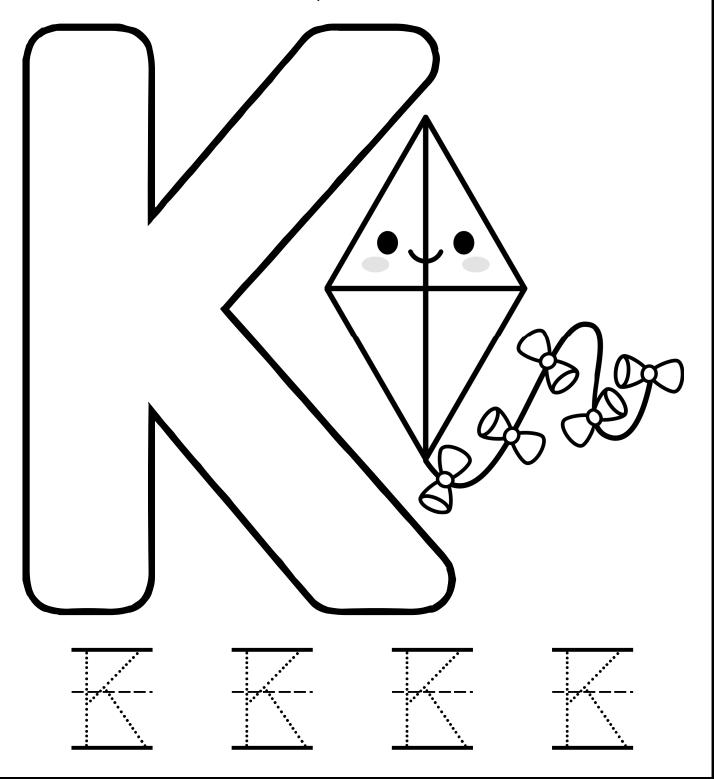
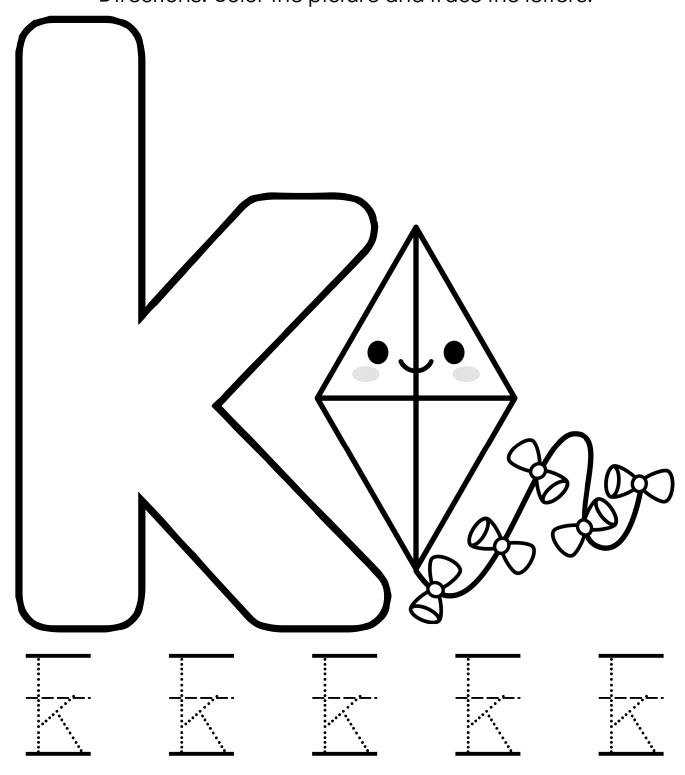
# K is for Kite

Directions: Color the picture and trace the letters.



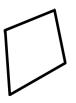
# K is for Kite

Directions: Color the picture and trace the letters.



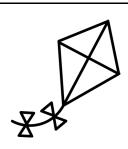
### K is for Kite

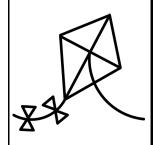
Directions: Use the steps to draw the picture and trace the letters.

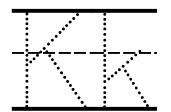


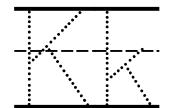


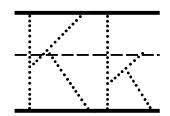






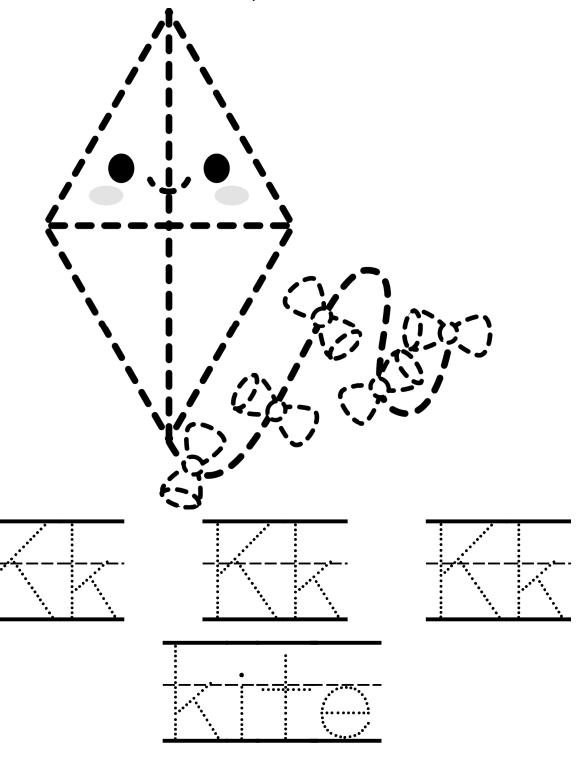






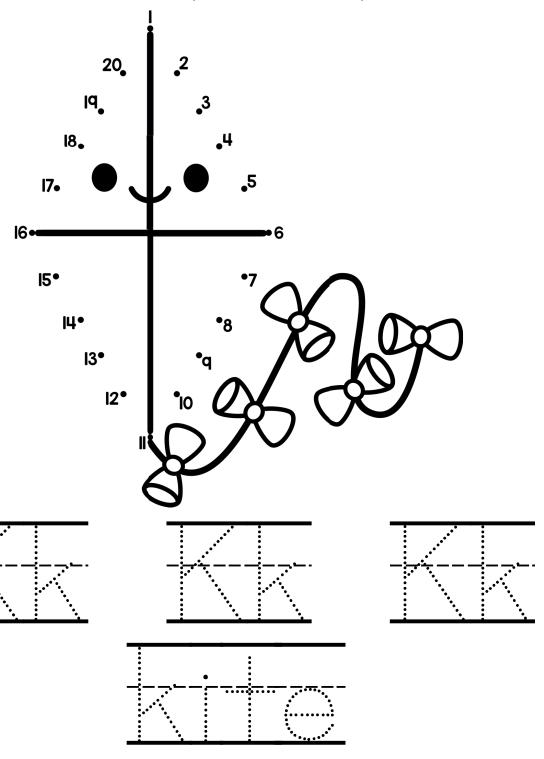
## K is for Kite

Directions: Trace the picture, letters, and word.



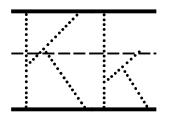
### K is for Kite

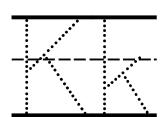
Directions: Connect the dots, trace the letters, and trace the word.

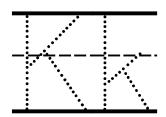


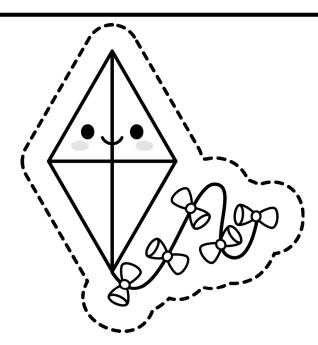
#### K is for Kite

Directions: Cut out and glue the picture below. Trace the letters.









#### Terms and Conditions of Use

This file is for personal, classroom, or public library use only. By using this resource, you agree that you will not copy or reproduce the files except for your own personal, non-commercial use.

#### You May... You May Not... • Claim the files as your own. Print as many copies as you would like to use in your own classroom, home, or public Alter the files in any way. library. • Sell or in anyway profit from the files. • Share the link to this product with friends, • Print the files and then sell the printed family, and colleagues. copies to others. • Store or distribute the files on any other website or another location where others are able to electronically retrieve them (for example: Amazon Inspire, Dropbox, 4Shared, Mediafire, Facebook groups and forums, etc.)

#### Clip art created by:







