Dolch Sight Words Worksheets and Flashcards Week Twenty-Two

seven, shall, show, six, small, start, ten, today, together, try

Ideas for use:

These were my plans when I created the Dolch Flash Cards and Worksheets, but how you actually use them is totally up to you! If you do something different than I have here, I would love for you to drop me an email at Kelli@3boysandadog.com to share!

Page 3: Simply the words. These were designed to be used as simply flashcards however, you could print out two of them and play a matching game. You could also mix them up and have your child put them in alphabetical order.

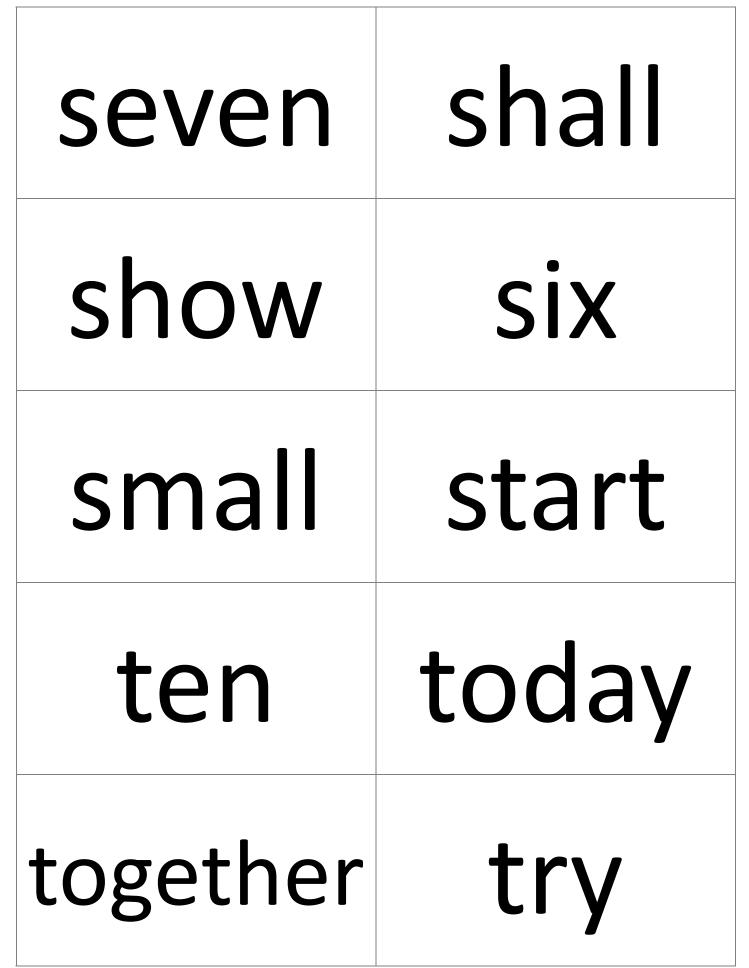
Page 4: Let us color. These were designed to be coloring pages to help your child identify the words. They could also be used as a tracing page but giving your child a q-tip and some paint.

Page 5: Line by line. These were designed to be handwriting practice pages.

Pages 6 & 7: Match me. These pages were designed for your child to draw a line from one word to its twin.

Evaluation	Day 1	Day 2	Day 3	Day 4	Day 5
seven					
shall					
show					
six					
small					
start					
ten					
today					
together					
try					

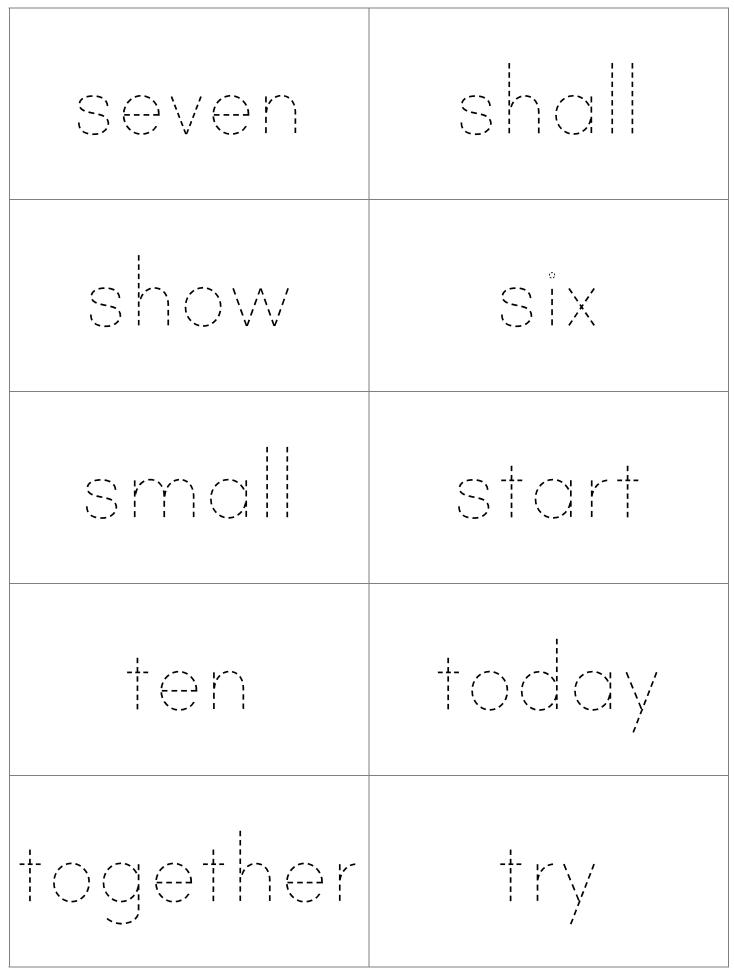
Dolch Sight Words Worksheets & Flash Cards, courtesy of www.3BoysandaDog.com



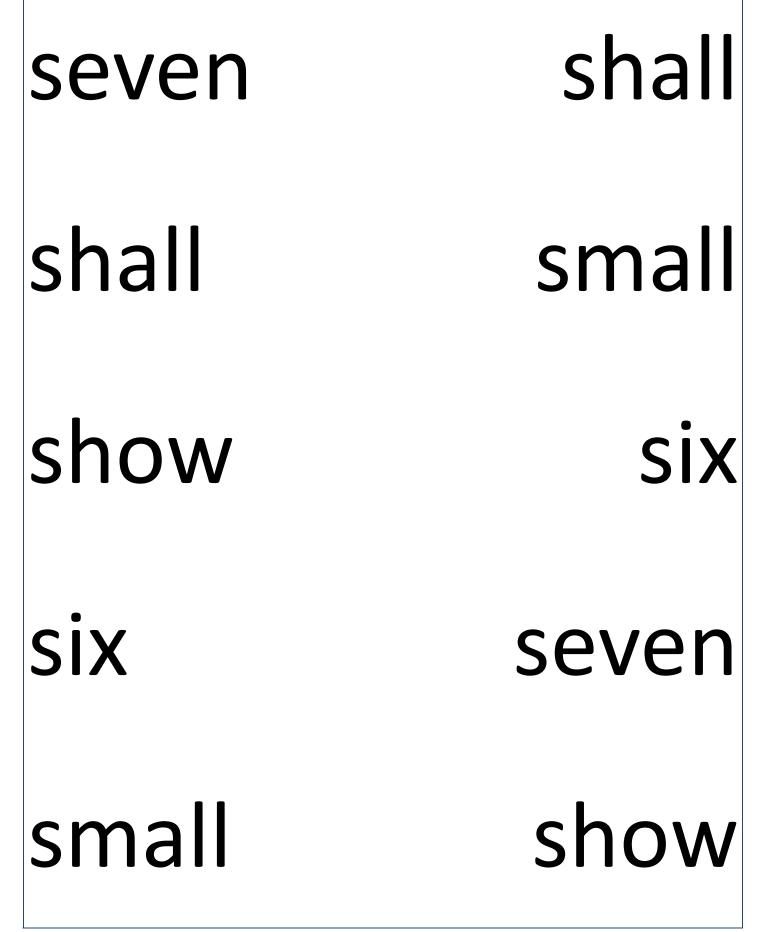


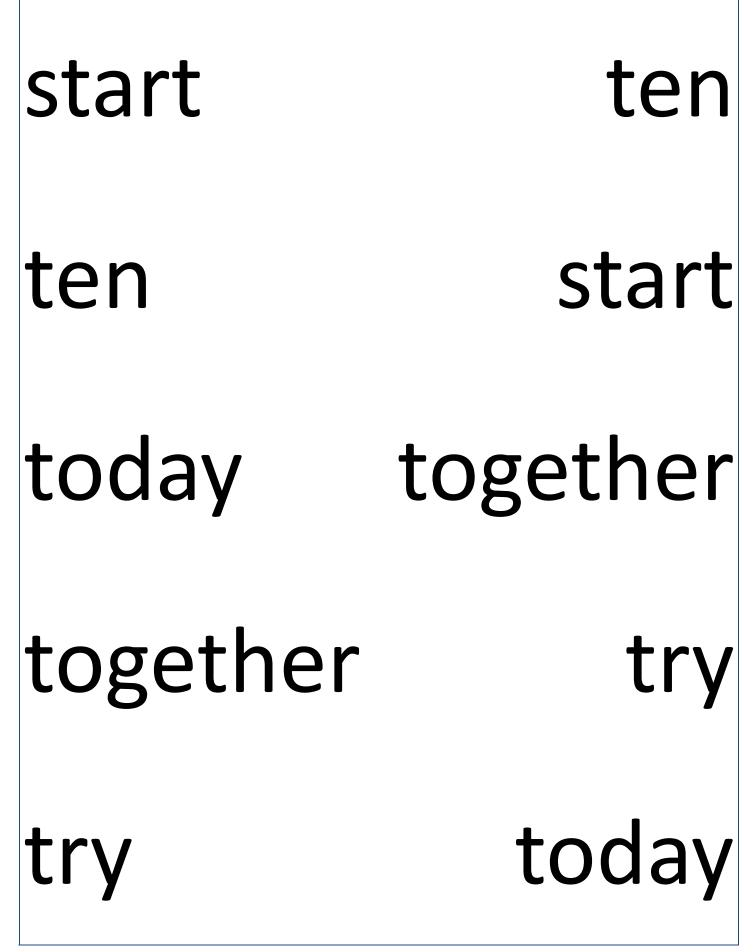
4

Dolch Sight Words Worksheets & Flash Cards, courtesy of www.3BoysandaDog.com



Dolch Sight Words Worksheets & Flash Cards, courtesy of www.3BoysandaDog.com





Dolch Sight Words Worksheets & Flash Cards, courtesy of www.3BoysandaDog.com